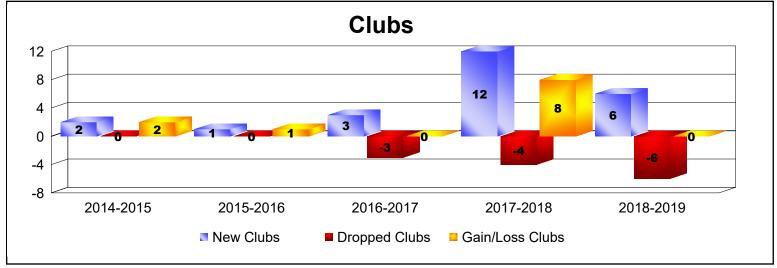
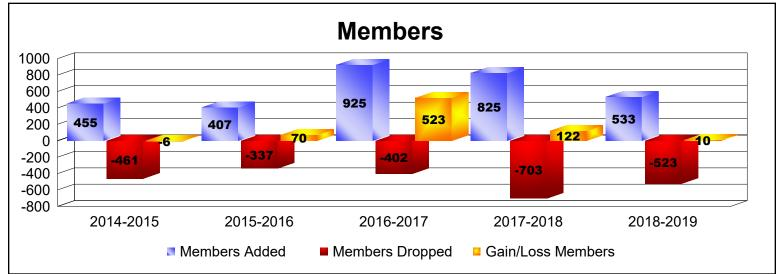
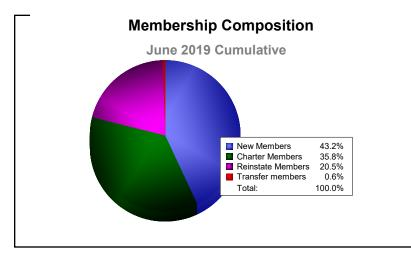
District 320 E

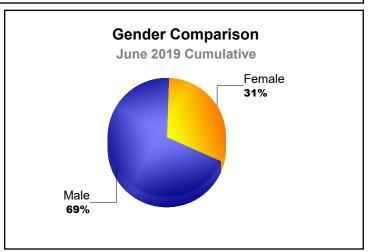
As of June 2019 Cumulative

Year	New Clubs	Dropped Clubs	Gain/ Loss Clubs	New Members	Charter Members	Reinstate Members	Transfer Members	Total Member Added	Total Members Dropped	Gain/ Loss Members
2014-2015	2	0	2	365	70	17	3	455	-461	-6
2015-2016	1	0	1	317	74	4	12	407	-337	70
2016-2017	3	-3	0	792	82	24	27	925	-402	523
2017-2018	12	-4	8	541	256	25	3	825	-703	122
2018-2019	6	-6	0	230	191	109	3	533	-523	10
Average	5	-3	2	449	135	36	10	629	-485	144









MBR0065 Page 1 of 1 10/23/2019 1:29:21PM